

AGMM Global High Yield Fund Class C EUR Hedged

Factsheet as at 31 January 2025

This is a marketing communication

Portfolio objective

The Fund actively invests in bond issued by companies worldwide with a low credit rating. The fund is a feeder- fund with the objective to permanently invest 85% or more of tis assets in the Aegon Global Multi Manager High Yield Fund - Unhedged (the 'master-fund').

Performance

Past performance does not predict future returns.

Annualized performance

	1MO	3МО	YTD	1YR	3YR	5YR	SI
Return Annualized (Net)	1.06	1.57	1.06	7.02	1.94	-	2.51
Benchmark Annualized	1.08	1.62	1.08	8.29	2.04	-	2.44

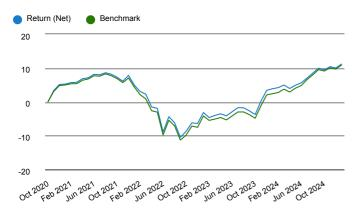
Discrete annual performance

The table below shows performance over rolling discrete 12-month periods.

	2025	2024	2023	2022	2021
Return (Net)	7.02	7.30	-7.75	-0.29	-
Benchmark	8.29	6.88	-8.20	-0.58	-

	2020	2019	2018	2017	2016
Return (Net)	-	-	-	-	-
Benchmark	_				_

Cumulative five-year performance



The cumulative performance is based on total return data excluding management, service and entry or exit fees.

Key facts

Investment vehicle	MM Funds
Fund Launch	17 August 2017
Share Class Launch	21 October 2020
Benchmark	ICE BofA Global High Yield Constrained EUR Hedged
SFDR Classification	8
Base Currency	EUF
Fund Size	272,803,287
NAV	240.20
Fund Structure	FGF
Investment Manager	Aegon Investment Management B.V
Sedol	
ISIN	NL001544971
Dividend Strategy	No dividend distribution
Valuation Point	17:00 CE

Costs

Service Fee	0.00%
Subscription Fee	0.30%
Redemption Fee	0.30%
Ongoing Charges Fee	0.29%

The service fee is inversely scaled related to the fund size. The maximum applicable service fee is presented. Aegon Asset Management applies partial ADL (Anti-Dilution Levy) which implies that the NAV of a fund is adjusted with the exit or entry fee only if the net cash flow exceeds a pre-determined limit. The cost of investing will impact your investment. The return will be reduced by the fees and expenses that may be incurred in managing the investment. Fees may have a compounding effect. The ongoing charge figure is based on the actual expenses incurred in 2023.

Statistics

	1YR	3YR	5YR	SI
Tracking Error Active (Net)	0.39	0.62	-	0.57
Information Ratio (Net)	-3.10	-0.15	-	0.11

Risk and reward profile



Lower risk / potentially lower rewards

Higher risk / potentially higher rewards

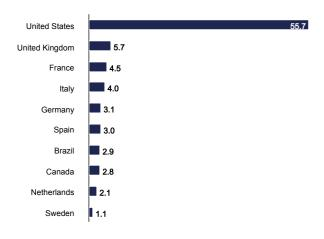
Sector allocation (%)

	Portfolio	Benchmark
Consumer Cyclical	19.6	17.6
Communications	14.6	14.0
Capital Goods	10.1	8.4
Consumer Non-Cyclical	8.6	11.1
Technology	8.3	5.5
Energy	6.6	9.0
Basic Industry	4.9	6.6
Finance Companies	3.9	2.6
Financial Other	3.4	2.7
Banking	2.9	3.8

Currency exposure (%)

	Portfolio pre-hedge	Portfolio post-hedge
EUR	26.1	101.5
CAD	-0.3	-0.0
GBP	3.9	-0.0
USD	70.3	-1.4

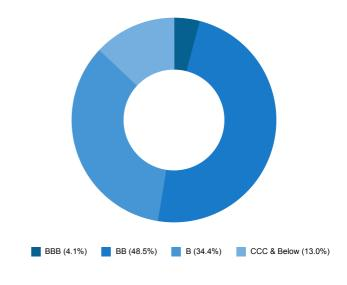
Country allocation (%)



Top 10 issuers (%)

	Portfolio
CCO HOLDINGS LLC	1.4
TRANSDIGM INC	1.0
CARNIVAL CORP	0.8
GRIFOLS SA	0.8
BUCKEYE PARTNERS LP	0.8
CSC HOLDINGS LLC	0.7
ECOPETROL SA	0.7
ALTICE FRANCE SA (FRANCE)	0.7
FORVIA SE	0.7
MEDLINE BORROWER LP	0.7

Ratings allocation





This information is composed with great care. Although we always strive to ensure accuracy, completeness and correctness of the information, imperfections due to human errors may occur, as a result of which presented data and calculations may differ. Additions in this report can have (optical) rounding differences up to one position after or before the decimal notation. No rights may be derived from the provided data and calculations. The value of the Fund is (among others) subordinated to the developments on financial markets and, if applicable, other markets. (Institutional funds only):Only professional investors within the meaning of the Dutch Financial Supervision Act ("Wft") can participate in the Fund. AIM BV is the management company of the fund and is registered as such with the Netherlands Authority for the Financial Markets. More information can be found in the prospectus, which is on www.aegonam.com.